



# **RHE 46** Economic DIN Rail Multifunction Mass Flow Transmitter

Filling and batching /High accuracy/Reliable flow or density measurement / Mixing and blending of chemicals / PU and Paint



GET FLOW MEASURED





## **Features**

- Easy and cost effective DIN Rail mount
- All-Digital Coriolis Transmitter incl. real time clock with advanced signal processing for ultimate measurement performance
- Connects to any Rheonik Coriolis sensor
- Multifunction performance provides simultaneous mass flow, volumetric flow, density and temperature measurements
- 8 totalizers 2 non-resettable, 6 for mass/volume (positive, negative, net flow)
- 4-20mA (active or passive), pulse, frequency, status outputs plus digital inputs
- Wide interface choices from USB over Modbus RTU to Modbus TCP, ProfiNet and EtherNet/IP
- License-free RHECom Software package version for configuration and servicing
- RHEComPro+ Software Suite for extended diagnostics and features



## **General Specification Overview**

| Enclosure Material                  | DIN EN 43880 panel mount housing, PC   |
|-------------------------------------|--|
| Enclosure Rating                    | IP20   |
| Ambient Temperature                 | -20 to +65°C / -4 to +149°F  |
| Dimensions                          | Enclosure approx. 72 x 110.5 x 48 mm / 2.84 x 4.35 x 1.89 in – see page 13 for details   |
| User Interface and<br>Configuration | No local controls. Plug and play set-up by factory. Change configuration by RHECom software package  |
| <b>Connection to Sensor</b>         | Via flame retardant and halogen free Rheonik cable   |
| Connection to power supply and I/O  | Connector with screw type terminals or push in terminals<br>for sensor cable and I/O as well as interfaces;<br>RJ45 socket for interfaces (optional) |
| Totalizers                          | 6 x resettable forward, reverse and net totalizers for mass and volume 2 x non-resettable totalizers for mass and volume                             |
| Analog Output                       | One 4-20mA output, active or passive, as an option<br>All analog outputs acc. to NAMUR NE43  |
| Pulse/Freq/Status Outputs           | Up to 2 configurable pulse/frequency/status outputs (IEC60946). Max. 10kHz.  |
| Digital Input                       | Up to 1 configurable control input (IEC60946).   |
| <b>Digital Data Communications</b>  | Modbus RTU, Modbus TCP/IPv4, ProfiNet, EtherNet/IP, USB to PC  |
| Power Supply                        | 12-24 VDC +/- 10%, 2W typical, 4W maximum  |
| Hazardous Area Approvals            | None. RHE46 in ordinary locations. RHM may be operated in Zone 2 and/or class I div. 2   |



## **Software Function Packages and Features**

#### Standard Operation Package (Part Number Code SO)

The RHE46 Standard Operation Package provides the following measurement and function features:

#### **Direct Mass Flow Measurement**

Mass flow is calculated using the Coriolis principle to provide a high accuracy Mass Flow measurement of the fluid flowing through an Omega Tube Coriolis Meter.

#### **Temperature Measurement**

Each Omega Tube Coriolis Sensor provides a temperature measurement from built in sensors.

#### Fixed and Calculated Density Function

The Fixed Density function allows to enter a fixed density value for volumetric flow calculations.

The Calculated Density function allows density to be generated based upon process temperature. A base/reference density at a known temperature is entered for the fluid being measured along with a coefficient describing the change in density per temperature unit. The firmware in the transmitter calculates flowing density based upon this information to use for volumetric flow calculations.


## Calculated Actual Volume Measurement for Liquid and Gas


Volume measurement is calculated by dividing direct mass flow measurement by the Fixed Density.

#### Standardized/Normalized Volume Measurement for Gas


This function calculates the volume of gas passing through the meter at standard conditions. The density of the gas at standard conditions is entered into the transmitter and the volume is calculated using this in conjunction with the flowing mass.













#### Standard Package (Part Number Code SO) continue

#### **Password Protection**

All setup and calibration parameters within the meter are protected with passwords to prevent unintentional or unauthorized change once installed.

#### **Batch Controller**

The transmitter is equipped with an onboard batch controller that, in conjunction with external pumps and/or valves allows the precise delivery of a preset mass or volume of process fluid on demand. Operated remotely via operator switches or through digital communication from a connected supervisory control system, the controller is configured to utilize either a one stage or

a two stage delivery strategy in ensuring the right amount of fluid is batched through the meter. The electronics self-learns, adjusting shut off times as more and more batches are delivered to further refine the amount of delivery, saving material costs and improving quality.

#### **Assurance View® Diagnostics**

Inbuilt self-monitoring functions are available that can be used to determine the reliability of the flow meter readings at all times. Diagnostics are quickly accessed through RHECom software and the Modbus interface.

# Role Selector Selecto








#### Density Operation Package (Part Number Code DO)

The RHE46 Density Operation Package includes all features from the Standard Operation Package plus the following measurement and function features:

#### **Direct Density and Volume Measurement**

The flowing density of the fluid in an Omega Tube Coriolis Sensor is determined from the measured resonant frequency of the sensor and used to calculate instantaneous volumetric flowrate.





#### Density Package (Part Number Code DO) continue

#### **Brix/Baume Units**

The unit can be configured to read out in °Brix or Baume. °Brix or Baume are used extensively in the sugar and beverage industries.

#### **Partially Filled Pipe Management - Lite Version**

Often referred to as multiphase flow, the flow regime in a partially filled pipe can cause large measurement errors and even create a measurement fault condition in a Coriolis flow meter. When PFPM is activated, density measurement is continuously compared to preset limits to determine if the sensor is seeing a liquid/gas mixture running through it. When multiphase flow is detected, it can be signaled, e.g., by a DO, to alert users and allow action to be taken to minimize error. The full version of PFPM is available with the Assurance Diagnostics Package – see the next section for details.





#### Assurance Factor Package with Assurance Diagnostics Suite (Part Number Code AF)

The RHE46 Assurance Factor Package includes all features from the Density Operation Package plus the following advanced diagnostic function:

#### Assurance Factor®

Assurance Factor<sup>®</sup> is a numeric value generated by an internal algorithm that indicates the overall health of the flow meter and measurement.

#### Zero Point Setting History/Statistics

All RHE46 transmitters with the AF advanced diagnostics package log the last 10 zero points for inspection and troubleshooting. Zero point setting is very dependent upon installation conditions and is therefore specific to each sensor in the field. Comparing zero point history can help identify installation and operation issues that could effect accuracy and performance of the flow meter.



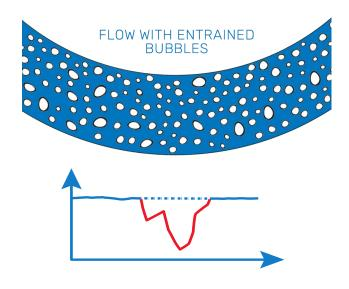
| Time                | Run<br>Time | Zero Point<br>[[Ticks=8ns] | Zero Point<br>[kg/min] | Tube<br>Temp. °C | Torsion<br>Temp. °C | RHM Freq.<br>(Hz) | Drive<br>(n |
|---------------------|-------------|----------------------------|------------------------|------------------|---------------------|-------------------|-------------|
| 2022-03-18 11:27:04 | 640         | -0,04186                   | -0,01582283            | 20,02            | 19,98               | 89,54103          | 851,9       |
| 2022-03-18 11:27:11 | 646         | -0,02913                   | -0,01101117            | 20,00            | 20,00               | 89,54103          | 858,7       |
| 2022-03-18 11:27:18 | 654         | -0,02209                   | -0,008349222           | 19,93            | 20,07               | 89,54104          | 846,3       |
| 2022-03-18 11:27:25 | 661         | -0,01942                   | -0,007339118           | 20,04            | 19,96               | 89,54103          | 840,4       |



#### Assurance Factor Package (Part Number Code AF) continue

#### Partially Filled Pipe Management – Full Version (PFPM)

In this full version of the PFPM function, two different monitoring methods are used, either separately or in conjunction with each other, to detect when mixed phase fluid is flowing through the Coriolis flow sensor. When the PFPM function is in operation, density measurement and/or sensor pickup voltage levels are closely monitored to determine if the sensor is seeing a liquid/gas mixture running through it. Upon detection, actions can be taken to minimize measurement inaccuracy and process disruption. The program feature also allows "bridging" an interrupted measurement (e.g., heavy gas bubbles) for up to 60 s with the last valid measurement values.

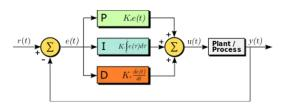


#### **PID Controller**

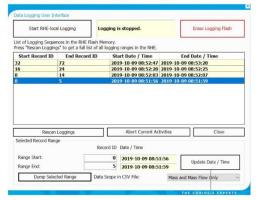
A PID controller is implemented in the transmitter to provide direct control to a valve or pump via a 4-20mA output for flow control purposes. The PID controller function features fully tunable PID parameters for either mass or volumetric flow rate. Set-point can be established remotely via digital communication.

#### **Data Recording**

The fluid transfer package contains fully featured onboard data recording with a capacity of 1 Gbit to record over 500,000 time stamped records. Records include all measured variables and totalizers along with diagnostic data. The recording interval can be set from 1 to 600 seconds and recording started and stopped via Modbus. Data is downloaded by request through Modbus. The RHECom software package provides a simple interface to configure the data recorder and download recorded data.



#### **1 Gbit STORAGE CAPACITY**





#### Oil and Gas Function Package (Part Number Code OG)

The Oil and Gas Function Package includes all features from the Assurance Factor Package plus the following advanced measurement applications:

#### **API Standard Density/Volume**

When configured for this application, the transmitter will calculate density at standard conditions to API MPMS Chapter 11. All three product groups – crude oil, refined products and lubricants – can be metered using this built-in application. Precise calculation requires temperature and pressure input. Both inputs can be supplied through Modbus updates to the transmitter or the internal tube temperature of the sensor. Volume flow and totalization at standard conditions are generated using the calculated standard density value.



#### **Net Oil Calculation**

Crude Oil is often a mixture of oil and water, and it is desirable to know the actual oil content. With this function, it is possible to calculate the net oil amount in a flowing stream using a live density measurement. The standard density (at standard temperature and pressure) of both the crude oil and the water/other portions of the stream must be provided as inputs for the calculation. These can be entered digitally via Modbus.

#### **Percent Concentration Calculation**

Percent concentration of a fluid in a mixture of two fluids (i.e., alcohol in water) or solids in liquid can be determined using the percent concentration function. With this function, the density of both components in the stream must be provided as inputs for the calculation. These values are entered digitally via Modbus and should be updated as temperature conditions change to obtain the best performance.



#### Data View/Monitoring

| Address | Name                    | Value    | Unit |
|---------|-------------------------|----------|------|
| 0x480C  | VolPercentMainSubstance | 53,96152 | %    |



#### Custody Transfer Package (Part Number Code CT)

The Custody Transfer Package includes everything from the Oil and Gas Function Package plus the following features:

#### **Precision Flow Analysis (PFA)**

For fast fill applications down to 0.5s duration measurements, transmitter update time can be increased to 4ms. This allows a 250Hz totalizer update rate (50Hz is standard) to maintain very fast tracking of actual volume/mass delivered, and e.g., through the internal batch control function, results in a maximum signal delay of 10-20ms to a connected control valve once the batch setpoint is reached. Depending upon the speed of operation of the fill valve, repeatable accuracies of better 1% are achievable for filling operations of 500ms duration and less.

#### **Hardware Lock Switch**

For applications such as custody transfer where sealing is required. This switch, when engaged, prevents change of any setting within the transmitter through a digital communications port. To accommodate some special customer needs the Lock Switch configured to leave a totalizer reset and/or a zero calibration possible.

Once the Lock Switch is set, a tamperproof seal can be applied to the transmitter case to indicate if the transmitter has not been opened since sealing. UPDATE RATE 4ms

Quick Setup Q02 Zero Now No entry! \* Custody Lock \*



#### Fast Response Package (Part Number Code FR)

For applications requiring an extremely fast response to flow e.g., extremely fast filling applications of less than 500ms, the transmitter offers a unique Fast Response Package.

#### **Fast Response Package**

For extremely fast fill applications down to 5-10ms measurements, a patented fast response filter technology is employed within the transmitter to speed up measurement update time to better 1ms. With an additional internal fast sampling mode this allows a 4kHz measurement update rate to maintain very fast tracking of actual volume/mass delivered, and e.g., through the internal batch control function, results in a maximum signal delay of 1ms to a connected control valve once the batch set-point is reached. Depending upon the speed of operation of the fill valve, repeatable accuracies of 0.5% are achievable for filling operations of 500ms and less.

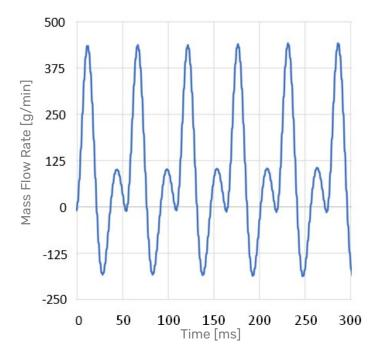
The fast fill function has a variety of tuning parameters, and their setting will largely depend on the operating conditions (temperature, pressure, density, target delivery, etc.) of the filling system. For users of the Fast Response Package, Rheonik will provide assistance with initial configuration and tuning of the transmitter. The tuning parameters can be further optimized on site using the Precision Flow Analysis Tool.

The unique Precision Flow Analysis (PFA) tool allows data sampling of up to 4kHz (requires a Modbus TCP/IPv4 connection) and subsequent analysis. By transferring the data into a calculation spread sheet the fluid dynamics can be graphically reviewed – a powerful help to optimize a sophisticated fluid handling system e.g., such as a satellite engine.

The Fast Response Package includes all functions and features of the Custody Transfer Package.







## **Program Package Function Summary**

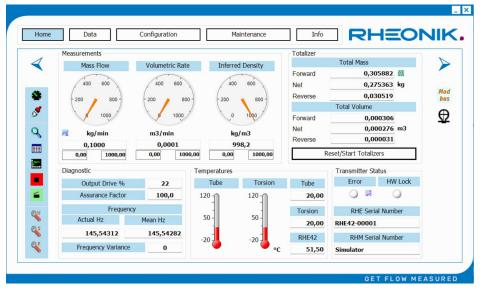
|   | Program Package Code |    |    |    |    |    |
|---|----------------------|----|----|----|----|----|
| Feature   | <b>SO</b>            | DO | AF | OG | СТ | FR |
| Live Mass Flow Measurement                              | Х                    | Х  | Х  | Х  | Х  | Х  |
| Live Temperature Measurement                            | Х                    | Х  | Х  | Х  | Х  | Х  |
| Inferred Density by Reference Density and Temp.         | Х                    | Х  | Х  | Х  | Х  | Х  |
| Fixed or Norm Density Value (e.g., kg/Nm³)              | Х                    | Х  | Х  | Х  | Х  | Х  |
| Volumetric Flow from Inferred/<br>Fixed/Norm Density    | Х                    | Х  | Х  | Х  | Х  | Х  |
| Standardized Gas Volume Calculation                     | Х                    | Х  | Х  | Х  | Х  | Х  |
| Resettable Mass / Volume Totalizers                     | Х                    | Х  | Х  | Х  | Х  | Х  |
| Non-Resettable Mass / Volume Totalizers                 | Х                    | Х  | Х  | Х  | Х  | Х  |
| Single and Two Stage Batch Control                      | Х                    | Х  | Х  | Х  | Х  | Х  |
| Self Learning Batch Control                             | Х                    | Х  | Х  | Х  | Х  | Х  |
| Assurance View® Diagnostics                             | Х                    | Х  | Х  | Х  | Х  | Х  |
| Setup/Configuration Password Protection                 | Х                    | Х  | Х  | Х  | Х  | Х  |
| Live Density Measurement                                |                      | Х  | Х  | Х  | Х  | Х  |
| Volume using Mass and Measured Density                  |                      | Х  | Х  | Х  | Х  | Х  |
| Brix / Baume Units                                      |                      | Х  | Х  | Х  | Х  | Х  |
| Assurance Factor® Calculation and Diagnostics           |                      |    | Х  | Х  | Х  | Х  |
| Zero Point Monitoring and History                       |                      |    | Х  | Х  | Х  | Х  |
| Onboard Data Recording                                  |                      |    | Х  | Х  | Х  | Х  |
| PID Controller for Analog Output<br>(e.g., Pump, Valve) |                      |    | Х  | Х  | Х  | Х  |
| Partly Filled Pipe Management                           |                      |    | Х  | Х  | Х  | Х  |
| Onboard Data Recording                                  |                      |    | Х  | Х  | Х  | Х  |
| API Standard Density/Volume                             |                      |    |    | Х  | Х  | Х  |
| Net Oil Calculation                                     |                      |    |    | Х  | Х  | Х  |
| Concentration/Percent Substance Calculation             |                      |    |    | Х  | Х  | Х  |
| Precision Flow Analysis / up to 250Hz Update<br>Rate    |                      |    |    |    | Х  | Х  |
| Hardware Lock Switch                                    |                      |    |    |    | Х  | Х  |
| Super Fast Response / Filling Firmware Set              |                      |    |    |    |    | Х  |
| Precision Flow Analysis / 4kHz Update Rate              |                      |    |    |    |    | Х  |



## **RHECom Software**

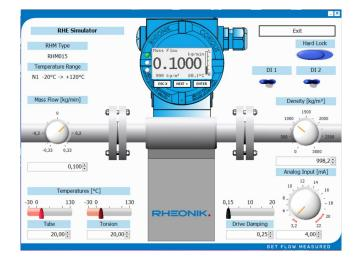
The RHE46 transmitter is a fully featured device with many sophisticated functions and configuration is necessary for proper performance of these functions. RHECom software is available in three versions – Free, Pro and Pro+.

RHEComFree is available for download at no extra cost. RHEComFree allows full setup of transmitter parameters and includes a useful datalogging function for monitoring performance of the meter.



For a small one-time license fee, RHEComPro and RHEComPro+ offer additional insight and setup convenience menus. RHEComPro includes data logging, trending and broad diagnostic capabilities.

RHEComPro+ takes flow meter management one step further with a **revolutionary fully functioning simulator application**. With the simulator, you can trial run your application from the convenience of your office, adjusting transmitter settings, setting alarms and filters, and creating transmitter configuration files for upload into the actual unit. The simulator is also ideal for training - it exactly mimics the front panel of the instrument display and buttons when clicked and includes controls for adjusting flow, density and temperature readings just like the unit was in line!



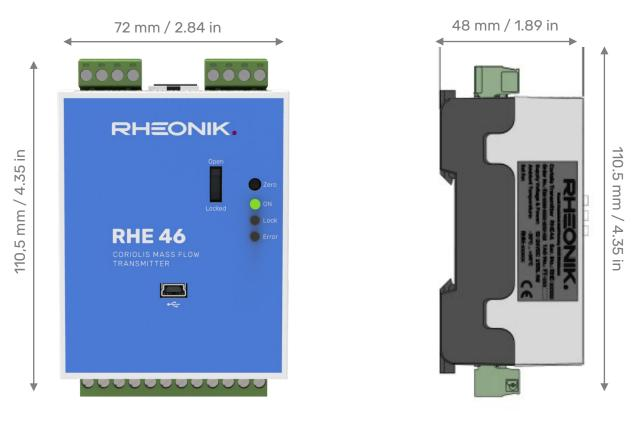
RHECom software is designed to ensure simple and expedient setup of Rheonik transmitter features and functions – a real time saver and a valuable tool.



## **Mechanical Construction**

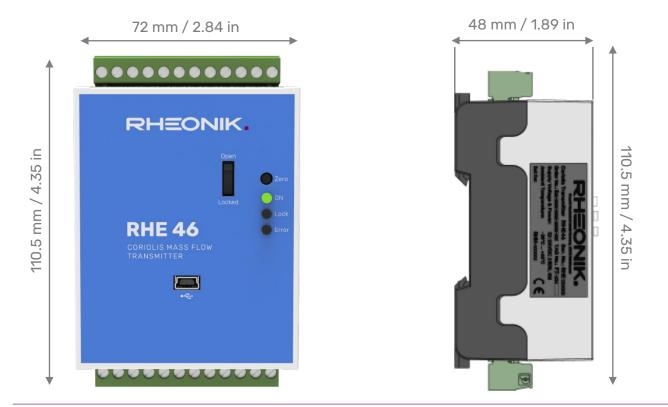
#### RHE46 enclosure size RHE46-RJ (version with RJ45 socket)

72 x 110.5 x 48 mm (2.84 x 4.35 x 1.89 in)



#### RHE46 enclosure size RHE46-RB (version without RJ45 socket)

72 x 110.5 x 48 mm (2.84 x 4.35 x 1.89 in)



Specifications and features subject to changes without notice. Version no: 1.0 | NOV 23 | Page 13/17



## **Transmitter Range**

Any Rheonik Mass Flow Transmitter model can be combined with any Rheonik Mass Flow Sensor to provide an overall mass flow measurement system to suit any requirement. Rheonik Coriolis Transmitters are available in versions specifically designed for process, industrial and OEM applications. Economical blind front versions of some transmitters are available where displays and keypads are not required. The wide range of sensors and transmitters provide tremendous options for system designers and end users alike.





### **RHE 46 Part Number Code**

#### Construction Type

- RB DIN Rail Mount Version (IP20)
- RJ DIN Rail Mount Version (IP20), w/ RJ45 Socket not with I/O Option S1

|          | Supp | ly Volta | ige  |
|----------|------|----------|--|
|          | D1   | 12 to    | 24 VDC (+/- 10%)   |
|          |      | Softw    | vare Function Package  |
|          |      | SO       | Standard OP system - mass flow, normalized density / volume, Assurance View $^{ m \$}$ Diagnostics |
|          |      | DO       | Enhanced OP system - SO plus measured density / volume   |
|          |      | AF       | Enhanced OP System plus Assurance Factor®, ZP History, Data Recording, PID Controller, PFPM        |
|          |      | OG       | Enhanced OP System plus AF, API Standard Density/Volume, Net Oil Calculation, Concentration        |
|          |      | СТ       | Enhanced OP System plus OG, Precision Flow Analysis, Hardware Lock Switch                          |
|          |      | FR       | Enhanced OP System plus CT, Super Fast Response Firmware with 4 kHz Update Rate                    |
|          |      |          | I/O Configuration  |
|          |      |          | B1 Base Configuration - 2*DO (Pulse/Freq./Status), 1*DI, RS485 (Modbus)                            |
|          |      |          | S1 1*4/20mA (a/p), 2*DO (Pulse/Freq./Status), 1*DI, RS485 (Modbus)                                 |
|          |      |          | EB Base TCP Configuration - 2*DO, 1*DI, Modbus TCP / IPv4, RS485 (Modbus)                          |
|          |      |          | EN EtherNet/IP, 2*DO (Pulse/Freq./Status), 1*DI, RS485 (Modbus RTU)                                |
|          |      |          | EP Profinet, 2*DO (Pulse/Freq./Status), 1*DI, RS485 (Modbus RTU)                                   |
|          |      |          | Hazardous Area Certifications  |
|          |      |          | NN None - RHE46 in ordinary locations. RHM may be operated in Zone 2 and/or class I div. 2         |
|          |      |          | Performance Certification  |
|          |      |          | NN Without   |
|          |      |          | Options for RHE46  |
|          |      |          | NNN None / All standard  |
|          |      |          | NNH Hardware Lock Switch Function (included in CT, FR Software Function Package)                   |
| <b>\</b> | ∕ ⊻  |          |  |
| RHE46    | D1   | -        |  |



## **Configuration Service**

| Order Code<br>ORHE- |   |
|---------------------|---|
| SI                  | Pre-setting of pulse, analog outputs according to setting instructions / purchase order |

## **Blue Measuring Cable**

| Order Code<br>ARHE- |  |
|---------------------|--|
| C4                  | Standard sensor cable, halogen free, -50 to +105°C, 9 wire             |
| C6                  | Steel armoured sensor cable, halogen free, -50 to +105°C, 9 wire       |
| P3                  | 3m pre-assembled C4 cable (cable ends ready for connection terminals)  |
| P0                  | 10m pre-assembled C4 cable (cable ends ready for connection terminals) |

## **Interconnection Terminal Box**

| Order Code<br>ARHE- |  |
|---------------------|--|
| т                   | Interconnection box for standard cable prolongation, 2* M20 x 1.5 with glands  |
| IM                  | Interconnection box for RHM_L sensors with Electrical Connection type TM (free PTFE cable ends) with M16 x 1.5 / M25 x 1.5 glands - to connect standard cable with PTFE cable ends |

## Accessories

| Order Code<br>ARHE- |   |
|---------------------|---|
| RS                  | 5m PC cable (Mini USB to PC USB) - to connect PC / RHECom PC software for RHE2x/4x  |
| SO                  | USB flash drive with PC software RHEComFree, operation manual, calibration certificate(s), csv configuration file(s). One USB drive per order is sufficient. For RHE2X/4X |
| MO                  | Modbus RS485 terminals to PC USB Converter for RHE2X/4X   |
| PR                  | PC Software RHEComPRO two years license key (upgrades for two years are included)   |
| PP                  | PC Software RHEComPRO+ license key (upgrade for two years are included)   |



#### **About Rheonik**

Rheonik has but one single purpose: to design and manufacture the very best Coriolis meters available.

Our research and engineering resources are dedicated to finding new and better ways to provide cost effective accurate mass flow solutions that provide value to our customers. Our manufacturing group care for each and every meter we produce from raw materials all the way to shipping, and our service and support group are available to help you specify, integrate, start-up and maintain every Rheonik meter you have in service. Whether you own just one meter or have hundreds, you will never be just another customer to us. You are our valued business partner.

Need a specific configuration for your plant? Don't compromise with a "standard" product from elsewhere that will add extra cost to your installation. If we can't configure it from our extensive and versatile product range, our exclusive **AnyPipeFit Commitment** can have your flow sensor customized with any size/type of process connection and face to face dimension you need.

No matter what control system you use as the backbone in your enterprise, with our **AnyInterface Commitment**, you can be sure that connection and communication will not be a problem. Alongside a wide variety of discrete analog and digital signal connections, we can also provide just about any network/bus interface available (for example: HART, ProfibusDP, ProfiNet, EtherCAT, PowerLink, EtherNet/IP, CAN, ....) with our RHE 40 Series family of transmitters. Rheonik RHE 40 Series transmitters can connect to your system – no headache and no conversion needed.

Rheonik Messtechnik GmbH Rudolf-Diesel-Straße 5 D-85235 Odelzhausen Germany

Tel + 49 (0)8134 9341-0 info@rheonik.com